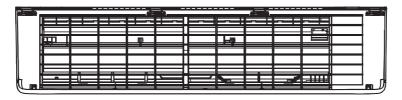
5.1.2 RS-RZ18YK RS-RZ24YK

<Top View>



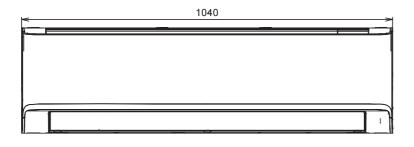
Air inlet direction

Air outlet direction

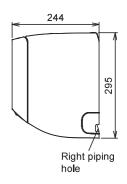
hole

<Side View>


<Front View>




<Side View>



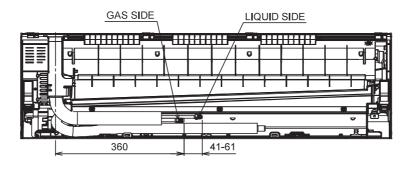
<Bottom View>



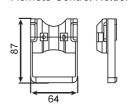
<Remote Control>



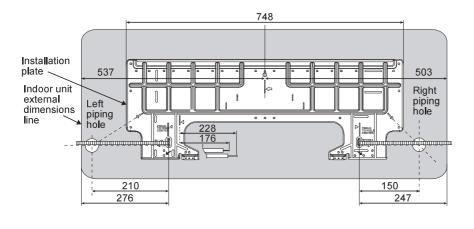
<Rear View>



<Remote Control Holder>



Relative position between the indoor unit and the installation plate <Front View>



15

Unit: mm

5.2.3 RU-RZ24YK

